

**Emerging Markets Research** 

17 September 2018

# Central America

# Costa Rica is disappointing, while El Salvador is moving on

- Strategy: Switch out of Costa Rica (UW) 2023s, 2025s into El Salvador (OW) 2025s, 2027s.
- Initial expectations that the new government of Carlos Alvarado in Costa Rica could
  get its fiscal reform approved by October of this year are fading. Furthermore, there
  are increasing risks that the government could conform to a watered-down version
  that could deliver up to 0.8pp of GDP less than initially expected. Such efforts would
  be insufficient to solve the urgent fiscal situation.
- Negotiations are undergoing with the opposition mainly to reinsert taxation on basic goods. But public rejection of fiscal packages is increasing and could undermine political support for the project in the Assembly. Unions have called for a national strike next Monday.
- Meanwhile, the public deficit continues to widen and is expected to end 2018 at 7.1% of GDP, from 6.3% in 2017. The central bank has warned that without reform, the public debt could reach more than 70% of GDP in 2022 from the current 55%.
- The government has also submitted a request for an extraordinary budget approval since the current budget does not include some short-term debt issued at the end of last year.
- In El Salvador, focus is on the presidential elections to be held in February 2019. Poll leader and self-described political outsider Nayib Bukele accomplished his registration in the last minute at the end of July as he formalized an alliance with the GANA party. The opponents from the traditional parties will be Carlos Calleja from ARENA, who is generally perceived as the most market-friendly candidate, and Hugo Martinez from FMLN.
- Campaigning will start in October. We expect more clarity on candidates' agendas as
  they develop, and there is much time for preferences to move. For instance, there is
  uncertainty on how recent corruption scandals from former President Saca could affect
  the campaigns, while Bukele might lose support due to accusations of embezzlement.
- In the meantime, the Sanchez Ceren administration continues to pursue new issuance of USD3,200mn in bonds. Those resources would be used to meet short-and medium-term debt obligations. This could advance in the next couple of weeks, but first, a compromise on a new fiscal responsibility law is needed. We believe that the government and other political forces continue to have a strong conviction that this issue should be sorted out before the elections. In the meantime, the government might spend more on the electoral season.

This document is intended for institutional investors and is not subject to all of the independence and disclosure standards applicable to debt research reports prepared for retail investors under U.S. FINRA Rule 2242. Barclays trades the securities covered in this report for its own account and on a discretionary basis on behalf of certain clients. Such trading interests may be contrary to the recommendations offered in this report.

PLEASE SEE ANALYST CERTIFICATIONS AND IMPORTANT DISCLOSURES STARTING AFTER PAGE 5

Marco Oviedo +1 212 526 6840 marco.oviedo@barclays.com BCI, US

Nestor Rodriguez + 52 555241 3325 nestor.rodriguez@barclays.com BBMX, Mexico

Sebastian Vargas +1 212 412 6823 sebastian.vargas@barclays.com BCI, US

www.barclays.com

Expectations for approval of the fiscal reform this year have been diminishing

# Switch out of Costa Rica 23s, 25s into El Salvador 25s, 27s

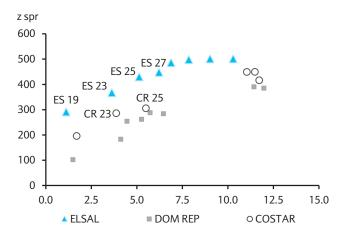
Credit Strategy: The initial expectations that Costa Rica's (UW) new administration, led by Carlos Alvarado, could push through quick approval of the fiscal reform have been fading, and the tax reform bill is being watered down. Indeed, even if the reform is passed in its current form, the fiscal path remains challenging. Just part of this expected deterioration is priced in; however, we think that it puts Costa Rica in a vulnerable position amid challenging EM markets. Meanwhile, we think that El Salvador (OW) is likely to deliver on the liability management transaction proposed by the executive branch. The proposed transaction aims to take out ES 2019s and 2023s. We believe that the El Salvador curve would benefit if the transaction is approved by the National Assembly. Moreover, we believe that front-end (ES 2019s and 2023s) and belly bonds (ES 2025s and 2027s) would benefit disproportionally. We recommend switching out of Costa Rica 2023 and 2025s into El Salvador 2025s and 2027s. February's presidential elections are still too far out to be a factor, and Bukele economic views are still unclear.

# Costa Rica: It was easy to say, hard to implement

The initial estimate for the fiscal reform was that it could increase revenues by 1.9% of GDP, due mainly to the transformation of a sales tax to a VAT at a 13% rate, with some differentiation in private services and basic goods at 4%, and a new global income tax. Nevertheless, after different modifications, it is now estimated to increase fiscal revenues only 1.1% of GDP. The government is trying to fix the project, but as time passes and progress does not materialize, expectations that the final reform could come out in the next months diminishes. In addition, even if it is approved, it might be insufficient to stabilize public debt.

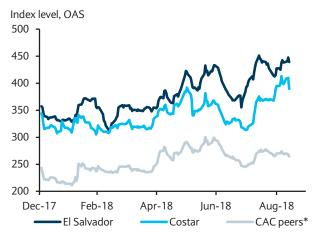
Several setbacks in the legislative have watered down the original project by about 0.8pp of GDP The challenges started in May of this year, when the newly elected congress started its session. The lawmakers asked to review again the fiscal reform and asked for modifications. The new government decided to send a first replacement to the fiscal text, trying to gather support from the opposition. This text reduced the VAT on basic goods to 2% from 4% and made some adjustments in the global income tax. In sum, this represented about 0.2pp of GDP less from tax collection. Nevertheless, despite those efforts, the project was rejected by the legislative commission. Then, the government conceded more and reduced the VAT rate on private education and health services to 2% from 4%, which could cost up to 0.3pp of GDP. This new text was approved by the Commission at the beginning of August, but

FIGURE 1
Switch out of Costa Rica '23s, '25s into El Salvador '25s, '27s



Source: Bloomberg, Barclays Research

FIGURE 2
Costar and El Salvador have both underperformed CAC peers



Source: Bloomberg, Barclays Research \* Jamaica, Guatemala, Honduras, Dominican Republic

17 September 2018 2

along with almost 900 motions to modify it. Since then, motions to give full tax exemption status to basic goods and private education services have been approved. This trimmed almost another 0.3pp of GDP from the revenues expected from the reform. 436 other pending motions could subtract another 0.1pp (Figure 1).

Following that exemption, the government threatened to cancel the fiscal project in order to negotiate further with legislators. In the end, they decided to continue to discuss this in the plenary of the legislative and are evaluating options to include again at least the tax on basic goods, potentially with a devolution system to the poorest people following a proposal from a lawmaker from the opposition. In fact, the government has reached an agreement to put to a vote in the legislature the reincorporation of this tax, but at a rate of 1%. This could increase about 0.1pp the current estimate from the fiscal reform.

Political support for the project is weakening in the Assembly; unions held a national strike on September 10

Any change in the reform needs to be approved by the fiscal commission with five of nine votes and then be approved in the plenary with the support of 29 of 57 lawmakers. The official party, PAC, has only 10 seats, so it needs its usual alliances with PLN and PUSC, which have nine and 17 votes, respectively, to move forward with its proposals. Nevertheless, internal division among those parties has emerged regarding the reintegration of the exempted taxes, and the PRN, the main opposition to the project, has 14 seats. The project could lose support in the Assembly as the popular opposition increases. Recently, diverse unions in Costa Rica held a national strike against the fiscal measures on September 10. It was held amid large public demonstrations and affected mainly government services.

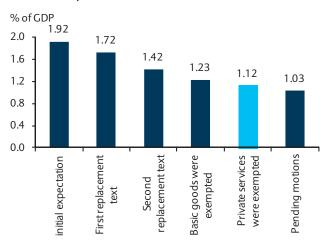
A comprehensive project could be pushed into next year, or the government might acquiesce to a weaker version

The initial timeline for the fiscal reform – a first debate before September ends and approval by October of this year – has started to seem unfeasible, and risks that the project could be pushed into 2019 have increased. Another major risk is that the government could accept the watereddown version in order to get something approved this year and be able to access international markets this year or potential loans from the IMF or the World Bank. In any case, the persistent vulnerability of the fiscal accounts will likely continue to put pressure on President Alvarado.

The total fiscal adjustment could be insufficient to revert the widening of the deficit and public debt

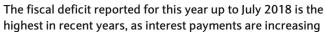
Overall, the current project represents fresh resources of only about 1.1% of GDP, which, along with the savings announced at the beginning of the administration and a new public employee law, would represent an improvement in the deficit of only about 2.2% of GDP by 2022, well below the minimum of 3% sought by the administration and recommended by the IMF. Meanwhile, the fiscal deficit continues to widen, as it reached 3.3% of GDP this year up to June, the highest in recent years (Figure 4), and is expected by the central bank to

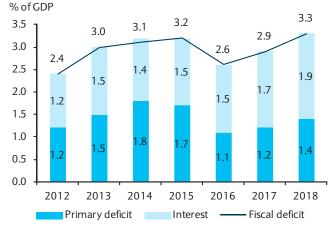
FIGURE 3 Resources expected from the fiscal reform have decreased; the current expectation is 1.1%



Source: Ministry of Finance, Barclays Research

FIGURE 4





Source: Ministry of Finance, Barclays Research

17 September 2018 3 The government has also requested an extraordinary budget to meet short-term local debt

end 2018 at 7.1% of GDP, from 6.2% in 2017, with central government debt at 55% of GDP, from 34% in 2012. Furthermore, the central bank has mentioned that if any fiscal reform is approved, the public debt could reach 71% of GDP in 2022, while a comprehensive fiscal project could stabilize debt slightly above 60% of GDP.

Last month the government also requested an extraordinary budget of C\$600,000mn, about 1.7% of GDP, to address short-term debt payments. The new administration explained that the previous government issued short-term debt after the fiscal budget for this year was approved, so it was not included. Minister of Finance Rocio Aguilar even said that for June, July and August, the government had to make payments outside of the approved budget since it was not in a position to meet its obligations on debt payments. That declaration raised some concerns about the legality of those actions, but whether the issue can be investigated remains unclear. Meanwhile, the extraordinary budget was already approved by the fiscal commission on August 21 and could be voted before mid-September. The ministry has also warned that it could present another request for an extraordinary budget of C\$300,000mn (0.9% of GDP), due to lower tax revenue than expected.

# El Salvador: Bukele is in, but so is the government

Bukele made it onto the final ticket ahead of the presidential elections

After some drama, the popular former mayor of San Salvador, Nayib Bukele, managed to register as a presidential candidate with the GANA party. This was his only option after the party he founded, New Ideas, could not register in time for primary elections, while his first option to make an alliance, the CD party, had his registration stripped after a verdict from the Supreme Courte and the Electoral Court. The next elections will likely be a race between Bukele; businessman Carlos Calleja, who is ARENA's candidate; and Hugo Martinez, the candidate from the official party FMLN.

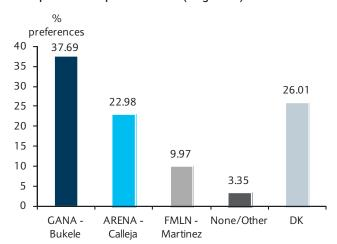
Polls continue to be headed by Bukele, with 38% of preferences

The latest poll from the University of Francisco Gavidia (UFG) conducted between August 18 and 22 showed that Bukele continues to lead. He reached 37.7% of preferences, while Calleja has 23%. Far back in third place is Martinez with 10%. A minor candidate, Josue Alvarado, from the VAMOS party, is in fourth place with 2%. Finally, about 26% said they do not know how they will vote. Nonetheless, this poll indicates that there could be a second round of elections since Bukele would fail to achieve more than 50% of the votes.

ARENA could be the most competitive option against Bukele

Bukele defines himself as an outsider to the political system, but his economic agenda is unclear. Furthermore, despite being perceived to be on the left of the political spectrum, his alliance with GANA, a right-wing party, could make the construction of a common agenda difficult, especially on fiscal terms. Meanwhile, Calleja, who is generally perceived as the

FIGURE 5
Latest presidential poll from UFG (Aug 2018)



Source: UFG, Barclays Research

FIGURE 6
Electoral calendar ahead

Date	Event
October 2 2018.	Official campaigns start. They will last until January 30 2019. Main runners will be Nayib Bukele (GANA party), Carlos Calleja (ARENA) and Hugo Martinez (FMLN)
February 4 2018	Election Day
March 10 2019	Potential second round between two front- runners if any of the candidates do not reach more than 50% of the votes.
June 1 2019	Inauguration day for new administration

Source: TSE, Barclays Research

17 September 2018 4

Agendas and preferences could move as campaigns start in October, with corruption scandals likely taking center stage

New issuance to re-finance debt remains on the government's agenda most market-friendly candidate, is also perceived as the most competitive candidate to run against Bukele. This follows the good performance of ARENA in the past legislative elections, in March 2018, when it won a plurality with 39 seats of 84 members.

With still a long way to go before the elections, agendas from the candidates should be better known as the campaigns start in October. Furthermore, preferences could be affected by potential developments on the corruption scandals after former President Antonio Saca pleaded guilty at the beginning of August to embezzling hundreds of millions of dollars in public funds during his 2004-2009 government. The resurgence of this case could play a major role in campaigns, but it is not clear who would benefit the most. Saca was president while a member of ARENA, although he was expelled from it in 2009. He then founded GANA, which currently is in alliance with Bukele.

Meanwhile, the Sanchez Ceren administration continues to pursue new issuance of bonds of USD3,200mn. The transaction would be used to meet \$800mn of LETES (short-term debt) obligations and the rest to swap seven bonds that mature between 2019 and 2024 (local and external law). The administration has been optimistic and recently mentioned that it expects to advance on this topic with the legislature in the next three weeks, just before elections kick off. However, members from ARENA warned that this discussion will not progress until the government submits new reforms to the fiscal responsibility law following the adjustment to the new calculation of GDP. The government mentioned that those reforms could be presented in a matter of days. Failure to deliver could compromise the new financing plans. However, we believe that the government and the opposition forces have the incentive to sort out the public finance outlook for the coming months, as the government also is spending more on the electoral season. In that sense, it seems that the political outlook has not changed the consensus on strengthening public finances in the short term.

17 September 2018

## **Analyst Certification**

We, Marco Oviedo, Nestor Rodriguez and Sebastian Vargas, hereby certify (1) that the views expressed in this research report accurately reflect our personal views about any or all of the subject securities or issuers referred to in this research report and (2) no part of our compensation was, is or will be directly or indirectly related to the specific recommendations or views expressed in this research report.

## Important Disclosures:

Barclays Research is produced by the Investment Bank of Barclays Bank PLC and its affiliates (collectively and each individually, "Barclays").

All authors contributing to this research report are Research Analysts unless otherwise indicated. The publication date at the top of the report reflects the local time where the report was produced and may differ from the release date provided in GMT.

#### Availability of Disclosures:

For current important disclosures regarding any issuers which are the subject of this research report please refer to https://publicresearch.barclays.com or alternatively send a written request to: Barclays Research Compliance, 745 Seventh Avenue, 13th Floor, New York, NY 10019 or call +1-212-526-1072.

Barclays Capital Inc. and/or one of its affiliates does and seeks to do business with companies covered in its research reports. As a result, investors should be aware that Barclays may have a conflict of interest that could affect the objectivity of this report. Barclays Capital Inc. and/or one of its affiliates regularly trades, generally deals as principal and generally provides liquidity (as market maker or otherwise) in the debt securities that are the subject of this research report (and related derivatives thereof). Barclays trading desks may have either a long and / or short position in such securities, other financial instruments and / or derivatives, which may pose a conflict with the interests of investing customers. Where permitted and subject to appropriate information barrier restrictions, Barclays fixed income research analysts regularly interact with its trading desk personnel regarding current market conditions and prices. Barclays fixed income research analysts receive compensation based on various factors including, but not limited to, the quality of their work, the overall performance of the firm (including the profitability of the Investment Banking Department), the profitability and revenues of the Markets business and the potential interest of the firm's investing clients in research with respect to the asset class covered by the analyst. To the extent that any historical pricing information was obtained from Barclays trading desks, the firm makes no representation that it is accurate or complete. All levels, prices and spreads are historical and do not necessarily represent current market levels, prices or spreads, some or all of which may have changed since the publication of this document. Barclays Research Department produces various types of research including, but not limited to, fundamental analysis, equity-linked analysis, quantitative analysis, and trade ideas. Recommendations and trade ideas contained in one type of Barclays Research may differ from those contained in other types of Barclays Research, whether as a result of differing time horizons, methodologies, or otherwise. In order to access Barclays Statement regarding Research Dissemination Policies and Procedures, please refer to https://publicresearch.barcap.com/S/RD.htm. In order to access Barclays Research Conflict Management Policy Statement, please refer to: https://publicresearch.barcap.com/S/CM.htm.

## Materially Mentioned Issuers/Bonds

COSTA RICA GOVERNMENT INTERNATIONAL BOND, CD/J/K/M/N

COSTAR 4 1/4 01/26/23 (USD 93.29, 13-Sep-2018) COSTAR 4 3/8 04/30/25 (USD 90.26, 13-Sep-2018)

EL SALVADOR GOVERNMENT INTERNATIONAL BOND, CD/J/K/M

ELSALV 5 7/8 01/30/25 (USD 92.38, 13-Sep-2018) ELSALV 6 3/8 01/18/27 (USD 92.25, 13-Sep-2018)

All pricing information is indicative only. Prices are sourced from Thomson Reuters as of the last available closing price at the time of production of the research report, unless another time and source is indicated.

## Disclosure Legend:

A: Barclays Bank PLC and/or an affiliate has been lead manager or co-lead manager of a publicly disclosed offer of securities of the issuer in the previous 12 months.

B: An employee or non-executive director of Barclays Bank PLC and/or an affiliate is a director of this issuer.

CD: Barclays Bank PLC and/or an affiliate is a market-maker in debt securities issued by this issuer.

**CE:** Barclays Bank PLC and/or an affiliate is a market-maker in equity securities issued by this issuer.

D: Barclays Bank PLC and/or an affiliate has received compensation for investment banking services from this issuer in the past 12 months.

E: Barclays Bank PLC and/or an affiliate expects to receive or intends to seek compensation for investment banking services from this issuer within the next 3 months.

FA: Barclays Bank PLC and/or an affiliate beneficially owns 1% or more of a class of equity securities of this issuer, as calculated in accordance with US regulations.

FB: Barclays Bank PLC and/or an affiliate beneficially owns a long position of more than 0.5% of a class of equity securities of this issuer, as calculated in accordance with EU regulations.

FC: Barclays Bank PLC and/or an affiliate beneficially owns a short position of more than 0.5% of a class of equity securities of this issuer, as calculated in accordance with EU regulations.

GD: One of the analysts on the fundamental credit coverage team (or a member of his or her household) has a financial interest in the debt or equity securities of this issuer.

GE: One of the analysts on the fundamental equity coverage team (or a member of his or her household) has a financial interest in the debt or equity securities of this issuer.

H: This issuer beneficially owns more than 5% of any class of common equity securities of Barclays PLC.

I: Barclays Bank PLC and/or an affiliate is party to an agreement with this issuer for the provision of financial services to Barclays Bank PLC and/or an affiliate

J: Barclays Bank PLC and/or an affiliate is a liquidity provider and/or trades regularly in the securities of this issuer and/or in any related derivatives.

K: Barclays Bank PLC and/or an affiliate has received non-investment banking related compensation (including compensation for brokerage services, if applicable) from this issuer within the past 12 months.

L: This issuer is, or during the past 12 months has been, an investment banking client of Barclays Bank PLC and/or an affiliate.

M: This issuer is, or during the past 12 months has been, a non-investment banking client (securities related services) of Barclays Bank PLC and/or an affiliate.

N: This issuer is, or during the past 12 months has been, a non-investment banking client (non-securities related services) of Barclays Bank PLC and/or an affiliate.

O: Not in use.

P: A partner, director or officer of Barclays Capital Canada Inc. has, during the preceding 12 months, provided services to the subject company for remuneration, other than normal course investment advisory or trade execution services.

Q: Barclays Bank PLC and/or an affiliate is a Corporate Broker to this issuer.

R: Barclays Capital Canada Inc. and/or an affiliate has received compensation for investment banking services from this issuer in the past 12 months.

S: This issuer is a Corporate Broker to Barclays PLC.

T: Barclays Bank PLC and/or an affiliate is providing equity advisory services to this issuer.

U: The equity securities of this Canadian issuer include subordinate voting restricted shares.

V: The equity securities of this Canadian issuer include non-voting restricted shares.

# Explanation of the Barclays Research Corporate Credit Sector Rating System

#### Overweight (OW):

For sectors rated against the Bloomberg Barclays U.S. Credit Index, the Bloomberg Barclays Pan-European Credit Index, the Bloomberg Barclays EM Asia USD High Grade Credit Index or the Bloomberg Barclays EM USD Corporate and Quasi-Sovereign Index, the analyst expects the six-month excess return of the sector to exceed the six-month excess return of the relevant index.

For sectors rated against the Bloomberg Barclays U.S. High Yield 2% Issuer Capped Credit Index, the Bloomberg Barclays Pan-European High Yield 3% Issuer Capped Credit Index excluding Financials, the Bloomberg Barclays Pan-European High Yield Finance Index or the Bloomberg Barclays EM Asia USD High Yield Corporate Credit Index, the analyst expects the six-month total return of the sector to exceed the six-month total return of the relevant index.

#### Market Weight (MW):

For sectors rated against the Bloomberg Barclays U.S. Credit Index, the Bloomberg Barclays Pan-European Credit Index, the Bloomberg Barclays EM Asia USD High Grade Credit Index or the Bloomberg Barclays EM USD Corporate and Quasi-Sovereign Index, the analyst expects the six-month excess return of the sector to be in line with the six-month excess return of the relevant index.

For sectors rated against the Bloomberg Barclays U.S. High Yield 2% Issuer Capped Credit Index, the Bloomberg Barclays Pan-European High Yield 3% Issuer Capped Credit Index excluding Financials, the Bloomberg Barclays Pan-European High Yield Finance Index or the Bloomberg Barclays EM Asia USD High Yield Corporate Credit Index, the analyst expects the six-month total return of the sector to be in line with the six-month total return of the relevant index.

## Underweight (UW):

For sectors rated against the Bloomberg Barclays U.S. Credit Index, the Bloomberg Barclays Pan-European Credit Index, the Bloomberg Barclays EM Asia USD High Grade Credit Index or the Bloomberg Barclays EM USD Corporate and Quasi-Sovereign Index, the analyst expects the six-month excess return of the sector to be less than the six-month excess return of the relevant index.

For sectors rated against the Bloomberg Barclays U.S. High Yield 2% Issuer Capped Credit Index, the Bloomberg Barclays Pan-European High Yield 3% Issuer Capped Credit Index excluding Financials, the Bloomberg Barclays Pan-European High Yield Finance Index or the Bloomberg Barclays EM Asia USD High Yield Corporate Credit Index, the analyst expects the six-month total return of the sector to be less than the six-month total return of the relevant index.

## Sector definitions:

Sectors in U.S. High Grade Research are defined using the sector definitions of the Bloomberg Barclays U.S. Credit Index and are rated against the Bloomberg Barclays U.S. Credit Index.

Sectors in U.S. High Yield Research are defined using the sector definitions of the Bloomberg Barclays U.S. High Yield 2% Issuer Capped Credit Index and are rated against the Bloomberg Barclays U.S. High Yield 2% Issuer Capped Credit Index.

Sectors in European High Grade Research are defined using the sector definitions of the Bloomberg Barclays Pan-European Credit Index and are rated against the Bloomberg Barclays Pan-European Credit Index.

Sectors in Industrials and Utilities in European High Yield Research are defined using the sector definitions of the Bloomberg Barclays Pan-European High Yield 3% Issuer Capped Credit Index excluding Financials and are rated against the Bloomberg Barclays Pan-European High Yield 3% Issuer Capped Credit Index excluding Financials.

Sectors in Financials in European High Yield Research are defined using the sector definitions of the Bloomberg Barclays Pan-European High Yield Finance Index and are rated against the Bloomberg Barclays Pan-European High Yield Finance Index.

Sectors in Asia High Grade Research are defined on Barclays Live and are rated against the Bloomberg Barclays EM Asia USD High Grade Credit Index. Sectors in Asia High Yield Research are defined on Barclays Live and are rated against the Bloomberg Barclays EM Asia USD High Yield Corporate Credit Index.

Sectors in EEMEA and Latin America Research are defined on Barclays Live and are rated against the Bloomberg Barclays EM USD Corporate and Quasi Sovereign Index. These sectors may contain both High Grade and High Yield issuers.

To view sector definitions and monthly sector returns for Asia, EEMEA and Latin America Research, go to https://live.barcap.com/go/research/EMSectorReturns on Barclays Live.

#### Explanation of the Barclays Research Corporate Credit Rating System

For all High Grade issuers covered in the US, Europe or Asia, and for all issuers in Latin America and EEMEA, the credit rating system is based on the analyst's view of the expected excess return over a six-month period of the issuer's index-eligible corporate debt securities\* relative to the expected excess return of the relevant sector, as specified on the report.

Overweight (OW): The analyst expects the six-month excess return of the issuer's index-eligible corporate debt securities to exceed the six-month expected excess return of the relevant sector.

Market Weight (MW): The analyst expects the six-month excess return of the issuer's index-eligible corporate debt securities to be in line with the six-month expected excess return of the relevant sector.

**Underweight (UW):** The analyst expects the six-month excess return of the issuer's index-eligible corporate debt securities to be less than the six-month expected excess return of the relevant sector.

Rating Suspended (RS): The rating has been suspended temporarily due to market events that make coverage impracticable or to comply with applicable regulations and/or firm policies in certain circumstances including where the Investment Bank of Barclays Bank PLC is acting in an advisory capacity in a merger or strategic transaction involving the company.

**Coverage Suspended (CS):** Coverage of this issuer has been temporarily suspended.

Not Covered (NC): Barclays' fundamental credit research team does not provide formal, continuous coverage of this issuer and has not assigned a rating to the issuer or its debt securities. Any analysis, opinion or trade recommendation provided on a Not Covered issuer or its debt securities is valid only as of the publication date of this report and there should be no expectation that additional reports relating to the Not Covered issuer or its debt securities will be published thereafter.

For all High Yield issuers (excluding those covered in EEMEA or Latin America), the credit rating system is based on the analyst's view of the expected total returns over a six-month period of the rated debt security relative to the expected total return of the relevant sector, as specified on the report.

Overweight (OW): The analyst expects the six-month total return of the debt security subject to this rating to exceed the six-month expected total return of the relevant sector.

Market Weight (MW): The analyst expects the six-month total return of the debt security subject to this rating to be in line with the six-month expected total return of the relevant sector.

**Underweight (UW):** The analyst expects the six-month total return of the rated debt security subject to this rating to be less than the six-month expected total return of the relevant sector.

Rating Suspended (RS): The rating has been suspended temporarily due to market events that make coverage impracticable or to comply with applicable regulations and/or firm policies in certain circumstances including where the Investment Bank of Barclays Bank PLC is acting in an advisory capacity in a merger or strategic transaction involving the company.

**Coverage Suspended (CS):** Coverage of this issuer has been temporarily suspended.

Not Covered (NC): Barclays' fundamental credit research team does not provide formal, continuous coverage of this issuer and has not assigned a rating to the issuer or its debt securities. Any analysis, opinion or trade recommendation provided on a Not Covered issuer or its debt securities is valid only as of the publication date of this report and there should be no expectation that additional reports relating to the Not Covered issuer or its debt securities will be published thereafter.

Where a recommendation is made at the issuer level, it does not apply to any sanctioned securities, where trading in such securities would be prohibited under applicable law, including sanctions laws and regulations.

\*In EEMEA and Latin America (and in certain other limited instances in other regions), analysts may occasionally rate issuers that are not part of the Bloomberg Barclays U.S. Credit Index, the Bloomberg Barclays Pan-European Credit Index, the Bloomberg Barclays EM Asia USD High Grade Credit Index or Bloomberg Barclays EM USD Corporate and Quasi Sovereign Index. In such cases the rating will reflect the analyst's view of the expected excess return over a six-month period of the issuer's corporate debt securities relative to the expected excess return of the relevant sector, as specified on the report.

# Distribution of ratings assigned by Barclays Corporate Credit Research at the bond level:

26% have been assigned an Overweight rating which, for purposes of mandatory regulatory disclosures, is classified as a Buy rating; 59% of bonds with this rating category are investment banking clients of the Firm; 68% of the issuers with this rating have received financial services from the Firm. 50% have been assigned Market Weight rating which, for purposes of mandatory regulatory disclosures, is classified as a Hold rating; 55% of bonds with this rating category are investment banking clients of the Firm; 73% of the issuers with this rating have received financial services from the Firm. 24% have been assigned an Underweight rating which, for purposes of mandatory regulatory disclosures, is classified as a Sell rating; 45% of bonds with this rating category are investment banking clients of the Firm; 72% of the issuers with this rating have received financial services from the Firm.

# Explanation of the Barclays EM Sovereign Credit Issuer Rating System Overweight (OW):

The analyst expects the three-month excess return of the country's index eligible bonds to exceed the three-month excess return of the Bloomberg Barclays EM USD Sovereign Index.

## Market Weight (MW):

The analyst expects the three-month excess return of the country's index eligible bonds to be in line with the three-month excess return of the Bloomberg Barclays EM USD Sovereign Index.

#### Underweight (UW):

The analyst expects the three-month excess return of the country's index eligible bonds to be less than the three-month excess return of the Bloomberg Barclays EM USD Sovereign Index.

#### Rating Suspended (RS):

The rating has been suspended temporarily due to market events that make coverage impracticable or to comply with applicable regulations and/or firm policies in certain circumstances including where the Investment Bank of Barclays Bank PLC is acting in an advisory capacity.

## Distribution of ratings assigned by Barclays Emerging Markets Sovereign Research at the issuer level:

34% have been assigned an Overweight rating which, for purposes of mandatory regulatory disclosures, is classified as a Buy rating; 23% of issuers with this rating category are investment banking clients of the Firm; 77% of the issuers with this rating have received financial services from the Firm. 32% have been assigned Market Weight rating which, for purposes of mandatory regulatory disclosures, is classified as a Hold rating; 25% of issuers with this rating category are investment banking clients of the Firm; 75% of the issuers with this rating have received financial services from the Firm. 34% have been assigned an Underweight rating which, for purposes of mandatory regulatory disclosures, is classified as a Sell rating; 46% of issuers with this rating category are investment banking clients of the Firm; 92% of the issuers with this rating have received financial services from the Firm.

## Types of investment recommendations produced by Barclays FICC Research:

In addition to any ratings assigned under Barclays' formal rating systems, this publication may contain investment recommendations in the form of trade ideas, thematic screens, scorecards or portfolio recommendations that have been produced by analysts in FICC Research. Any such investment recommendations produced by non-Credit Research teams shall remain open until they are subsequently amended, rebalanced or closed in a future research report. Any such investment recommendations produced by the Credit Research teams are valid at current market conditions and may not be otherwise relied upon.

#### Disclosure of other investment recommendations produced by Barclays FICC Research:

Barclays FICC Research may have published other investment recommendations in respect of the same securities/instruments recommended in this research report during the preceding 12 months. To view all investment recommendations published by Barclays FICC Research in the preceding 12 months please refer to <a href="https://live.barcap.com/go/research/Recommendations">https://live.barcap.com/go/research/Recommendations</a>.

#### Legal entities involved in producing Barclays Research:

Barclays Bank PLC (Barclays, UK)
Barclays Capital Inc. (BCI, US)
Barclays Securities Japan Limited (BSJL, Japan)
Barclays Bank PLC, Hong Kong branch (Barclays Bank, Hong Kong)
Barclays Capital Canada Inc. (BCCI, Canada)
Barclays Bank Mexico, S.A. (BBMX, Mexico)
Barclays Securities (India) Private Limited (BSIPL, India)
Barclays Bank PLC, India branch (Barclays Bank, India)
Barclays Bank PLC, Singapore branch (Barclays Bank, Singapore)

#### Disclaimer:

This publication has been produced by Barclays Research Department in the Investment Bank of Barclays Bank PLC and/or one or more of its affiliates (collectively and each individually, "Barclays"). It has been distributed by one or more Barclays affiliated legal entities listed below. It is provided to our clients for information purposes only, and Barclays makes no express or implied warranties, and expressly disclaims all warranties of merchantability or fitness for a particular purpose or use with respect to any data included in this publication. To the extent that this publication states on the front page that it is intended for institutional investors and is not subject to all of the independence and disclosure standards applicable to debt research reports prepared for retail investors under U.S. FINRA Rule 2242, it is an "institutional debt research report" and distribution to retail investors is strictly prohibited. Barclays also distributes such institutional debt research reports to various issuers, media, regulatory and academic organisations for their own internal informational news gathering, regulatory or academic purposes and not for the purpose of making investment decisions regarding any debt securities. Media organisations are prohibited from re-publishing any opinion or recommendation concerning a debt issuer or debt security contained in any Barclays institutional debt research report. Any such recipients that do not want to continue receiving Barclays institutional debt research reports should contact debtresearch@barclays.com. Barclays will not treat unauthorized recipients of this report as its clients and accepts no liability for use by them of the contents which may not be suitable for their personal use. Prices shown are indicative and Barclays is not offering to buy or sell or soliciting offers to buy or sell any financial instrument.

Without limiting any of the foregoing and to the extent permitted by law, in no event shall Barclays, nor any affiliate, nor any of their respective officers, directors, partners, or employees have any liability for (a) any special, punitive, indirect, or consequential damages; or (b) any lost profits, lost revenue, loss of anticipated savings or loss of opportunity or other financial loss, even if notified of the possibility of such damages, arising from any use of this publication or its contents.

Other than disclosures relating to Barclays, the information contained in this publication has been obtained from sources that Barclays Research believes to be reliable, but Barclays does not represent or warrant that it is accurate or complete. Barclays is not responsible for, and makes no warranties whatsoever as to, the information or opinions contained in any written, electronic, audio or video presentations of third parties that are accessible via a direct hyperlink in this publication or via a hyperlink to a third-party web site ('Third-Party Content'). Any such Third-Party Content has not been adopted or endorsed by Barclays, does not represent the views or opinions of Barclays, and is not incorporated by reference into this publication. Third-Party Content is provided for information purposes only and Barclays has not independently verified its accuracy or completeness.

The views in this publication are solely and exclusively those of the authoring analyst(s) and are subject to change, and Barclays Research has no obligation to update its opinions or the information in this publication. Unless otherwise disclosed herein, the analysts who authored this report have not received any compensation from the subject companies in the past 12 months. If this publication contains recommendations, they are general recommendations that were prepared independently of any other interests, including those of Barclays and/or its affiliates, and/or the subject companies. This publication does not contain personal investment recommendations or investment advice or take into account the individual financial circumstances or investment objectives of the clients who receive it. The securities and other investments discussed herein may not be suitable for all investors. Barclays is not a fiduciary to any recipient of this publication. Investors must independently evaluate the merits and risks of the investments discussed herein, consult any independent advisors they believe necessary, and exercise independent judgment with regard to any investment decision. The value of and income from any investment may fluctuate from day to day as a result of changes in relevant economic markets (including changes in market liquidity). The information herein is not intended to predict actual results, which may differ substantially from those reflected. Past performance is not necessarily indicative of future results.

This document is being distributed (1) only by or with the approval of an authorised person (Barclays Bank PLC) or (2) to, and is directed at (a) persons in the United Kingdom having professional experience in matters relating to investments and who fall within the definition of "investment professionals" in Article 19(5) of the Financial Services and Markets Act 2000 (Financial Promotion) Order 2005 (the "Order"); or (b) high net worth companies, unincorporated associations and partnerships and trustees of high value trusts as described in Article 49(2) of the Order; or (c) other persons to whom it may otherwise lawfully be communicated (all such persons being "Relevant Persons"). Any investment or investment activity to which this communication relates is only available to and will only be engaged in with Relevant Persons. Any other persons who receive this communication should not rely on or act upon it. Barclays Bank PLC is authorised by the Prudential Regulation Authority and regulated by the Financial Conduct Authority and the Prudential Regulation Authority and is a member of the London Stock Exchange.

The Investment Bank of Barclays Bank PLC undertakes U.S. securities business in the name of its wholly owned subsidiary Barclays Capital Inc., a FINRA and SIPC member. Barclays Capital Inc., a U.S. registered broker/dealer, is distributing this material in the United States and, in connection therewith accepts responsibility for its contents. Any U.S. person wishing to effect a transaction in any security discussed herein should do so only by contacting a representative of Barclays Capital Inc. in the U.S. at 745 Seventh Avenue, New York, New York 10019.

Non-U.S. persons should contact and execute transactions through a Barclays Bank PLC branch or affiliate in their home jurisdiction unless local regulations permit otherwise.

Barclays Bank PLC, Paris Branch (registered in France under Paris RCS number 381 066 281) is regulated by the Autorité des marchés financiers and the Autorité de contrôle prudentiel. Registered office 34/36 Avenue de Friedland 75008 Paris.

This material is distributed in Canada by Barclays Capital Canada Inc., a registered investment dealer, a Dealer Member of IIROC (www.iiroc.ca), and a Member of the Canadian Investor Protection Fund (CIPF).

All Barclays research reports are distributed to institutional investors in Japan by Barclays Securities Japan Limited. Barclays Securities Japan Limited is a joint-stock company incorporated in Japan with registered office of 6-10-1 Roppongi, Minato-ku, Tokyo 106-6131, Japan. It is a subsidiary of Barclays Bank PLC and a registered financial instruments firm regulated by the Financial Services Agency of Japan. Registered Number: Kanto Zaimukyokucho (kinsho) No. 143.

Barclays Bank PLC, Hong Kong Branch is distributing this material in Hong Kong as an authorised institution regulated by the Hong Kong Monetary Authority. Registered Office: 41/F, Cheung Kong Center, 2 Queen's Road Central, Hong Kong.

All Indian securities-related research and other equity research produced by Barclays' Investment Bank are distributed in India by Barclays Securities (India) Private Limited (BSIPL). BSIPL is a company incorporated under the Companies Act, 1956 having CIN U67120MH2006PTC161063. BSIPL is registered and regulated by the Securities and Exchange Board of India (SEBI) as a Research Analyst: INH000001519; Portfolio Manager INP000002585; Stock Broker/Trading and Clearing Member: National Stock Exchange of India Limited (NSE) Capital Market INB231292732, NSE Futures & Options INF231292732, NSE Currency derivatives INE231450334, Bombay Stock Exchange Limited (BSE) Capital Market INB011292738, BSE Futures & Options INF011292738; Depository Participant (DP) with the National Securities & Depositories Limited (NSDL): DP ID: IN-DP-NSDL-299-2008; Investment Adviser: INA000000391. The registered office of BSIPL is at 208, Ceejay House, Shivsagar Estate, Dr. A. Besant Road, Worli, Mumbai – 400 018, India. Telephone No: +91 2267196000. Fax number: +91 22 67196100. Any other reports produced by Barclays' Investment Bank are distributed in India by Barclays Bank PLC, India Branch, an associate of BSIPL in India that is registered with Reserve Bank of India (RBI) as a Banking Company under the provisions of The Banking Regulation Act, 1949 (Regn No BOM43) and registered with SEBI as Merchant Banker (Regn No INM000002129) and also as Banker to the Issue (Regn No INB100000950). Barclays Investments and Loans (India) Limited, registered with RBI as Non Banking Financial Company (Regn No RBI CoR-07-00258), and Barclays Wealth Trustees (India) Private Limited, registered with Registrar of Companies (CIN U93000MH2008PTC188438), are associates of BSIPL in India that are not authorised to distribute any reports produced by Barclays' Investment Bank. Barclays Bank PLC Frankfurt Branch distributes this material in Germany under the supervision of Bundesanstalt für Finanzdienstleistungsaufsicht (BaFin).

Nothing herein should be considered investment advice as defined in the Israeli Regulation of Investment Advisory, Investment Marketing and Portfolio Management Law, 1995 ("Advisory Law"). This document is being made to eligible clients (as defined under the Advisory Law) only. Barclays Israeli branch previously held an investment marketing license with the Israel Securities Authority but it cancelled such license on 30/11/2014 as it solely provides its services to eligible clients pursuant to available exemptions under the Advisory Law, therefore a license with the Israel Securities Authority is not required. Accordingly, Barclays does not maintain an insurance coverage pursuant to the Advisory Law.

This material is distributed in Mexico by Barclays Bank Mexico, S.A.

Barclays Bank PLC in the Dubai International Financial Centre (Registered No. 0060) is regulated by the Dubai Financial Services Authority (DFSA). Principal place of business in the Dubai International Financial Centre: The Gate Village, Building 4, Level 4, PO Box 506504, Dubai, United Arab Emirates. Barclays Bank PLC-DIFC Branch, may only undertake the financial services activities that fall within the scope of its existing DFSA licence. Related financial products or services are only available to Professional Clients, as defined by the Dubai Financial Services Authority.

Barclays Bank PLC in the UAE is regulated by the Central Bank of the UAE and is licensed to conduct business activities as a branch of a commercial bank incorporated outside the UAE in Dubai (Licence No.: 13/1844/2008, Registered Office: Building No. 6, Burj Dubai Business Hub, Sheikh Zayed Road, Dubai (Licence No.: 13/952/2008, Registered Office: Al Jazira Towers, Hamdan Street, PO Box 2734, Abu Dhabi).

Barclays Bank PLC in the Qatar Financial Centre (Registered No. 00018) is authorised by the Qatar Financial Centre Regulatory Authority (QFCRA). Barclays Bank PLC-QFC Branch may only undertake the regulated activities that fall within the scope of its existing QFCRA licence. Principal place of business in Qatar: Qatar Financial Centre, Office 1002, 10th Floor, QFC Tower, Diplomatic Area, West Bay, PO Box 15891, Doha, Qatar. Related financial products or services are only available to Business Customers as defined by the Qatar Financial Centre Regulatory Authority.

This material is distributed in the UAE (including the Dubai International Financial Centre) and Qatar by Barclays Bank PLC.

This material is not intended for investors who are not Qualified Investors according to the laws of the Russian Federation as it might contain information about or description of the features of financial instruments not admitted for public offering and/or circulation in the Russian Federation and thus not eligible for non-Qualified Investors. If you are not a Qualified Investor according to the laws of the Russian Federation, please dispose of any copy of this material in your possession.

This material is distributed in Singapore by the Singapore branch of Barclays Bank PLC, a bank licensed in Singapore by the Monetary Authority of Singapore. For matters in connection with this report, recipients in Singapore may contact the Singapore branch of Barclays Bank PLC, whose registered address is 10 Marina Boulevard, #23-01 Marina Bay Financial Centre Tower 2, Singapore 018983.

This material is distributed to persons in Australia by either Barclays Bank PLC, Barclays Capital Inc., Barclays Capital Securities Limited or Barclays Capital Asia Limited. None of Barclays Bank PLC, nor any of the other referenced Barclays group entities, hold an Australian financial services licence and instead they each rely on an exemption from the requirement to hold such a licence. This material is intended to only be distributed to "wholesale clients" as defined by the Australian Corporations Act 2001.

IRS Circular 230 Prepared Materials Disclaimer: Barclays does not provide tax advice and nothing contained herein should be construed to be tax advice. Please be advised that any discussion of U.S. tax matters contained herein (including any attachments) (i) is not intended or written to be used, and cannot be used, by you for the purpose of avoiding U.S. tax-related penalties; and (ii) was written to support the promotion or marketing of the transactions or other matters addressed herein. Accordingly, you should seek advice based on your particular circumstances from an independent tax advisor.

© Copyright Barclays Bank PLC (2018). All rights reserved. No part of this publication may be reproduced or redistributed in any manner without the prior written permission of Barclays. Barclays Bank PLC is registered in England No. 1026167. Registered office 1 Churchill Place, London, E14 5HP. Additional information regarding this publication will be furnished upon request.

BRCF2242